Spring 2019 Course Evaluation

Project Management Program



Report of Course Evaluation

May 2019





Catalog

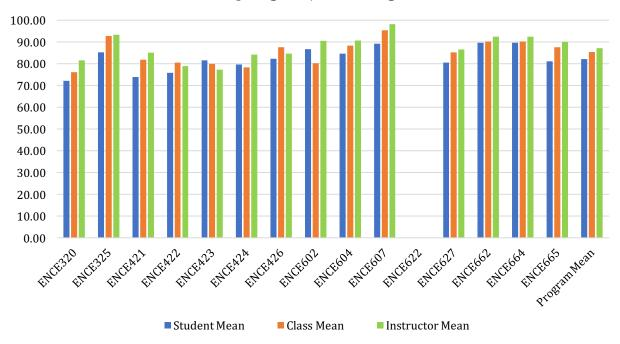
Spring 2019 PM Overall Statistics	3
ENCE 320 – Introduction to Project Management	4
ENCE 325 – Introduction to Construction Project Management	6
ENCE 421 – Legal Aspects of Architectural and Engineering Practice	
ENCE 422 – Project Cost Accounting and Economics	10
ENCE 423 – Project Planning, Estimating & Scheduling	12
ENCE 424 – Communication for Project Managers	14
ENCE 426 – Construction Documentation and BIM Applications	16
ENCE 602 – Project Procurement Management	18
ENCE 604 – Sustainability Fundamentals for Project Managers	20
ENCE 607 – Mastering Agile Project Management	
ENCE 622 – Construction Automation & Robotics	
ENCE 627 – Project Risk Management	25
ENCE 662 – Fundamentals of Project Management	27
ENCE 664 – Legal Aspects of Engineering Design and Construction	29
ENCE 665 – Management of Project Teams	



Spring 2019 PM Overall Statistics

Course	Response Rate	Student Mean	Class Mean	Instructor Mean
ENCE320	93.9%	72.08	76.13	81.49
ENCE325	14.0%	85.24	92.70	93.21
ENCE421	27.3%	73.89	81.85	85.00
ENCE422	40.0%	75.77	80.43	78.94
ENCE423	84.0%	81.53	79.96	77.30
ENCE424	22.7%	79.56	78.22	84.17
ENCE426	73.2%	82.22	87.56	84.58
ENCE602	60.0%	86.67	80.25	90.56
ENCE604	97.6%	84.67	88.22	90.69
ENCE607	72.7%	89.17	95.28	98.13
ENCE622	0.0%	-	-	-
ENCE627	100.0%	80.51	85.13	86.54
ENCE662	82.6%	89.65	90.18	92.37
ENCE664	25.8%	86.67	90.28	85.94
ENCE665	87.5%	81.07	87.62	90.09
Program Mean	62.1%	82.05	85.27	87.07

2019 Spring Project Management

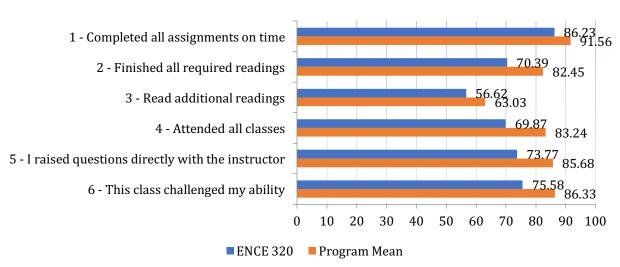




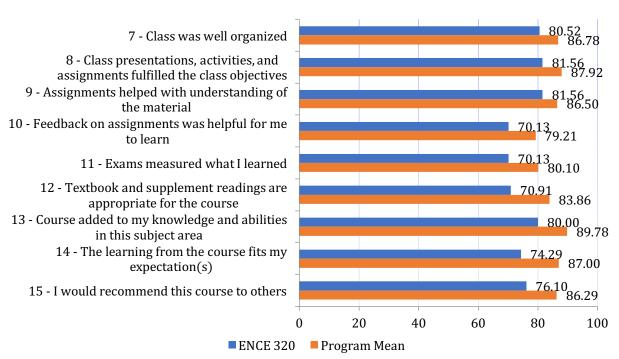
ENCE 320 – Introduction to Project Management

Course	Response %	Student	Class	Instructor	Avg. Hours
ENCE 320	93.9%	72.08	76.13	81.49	

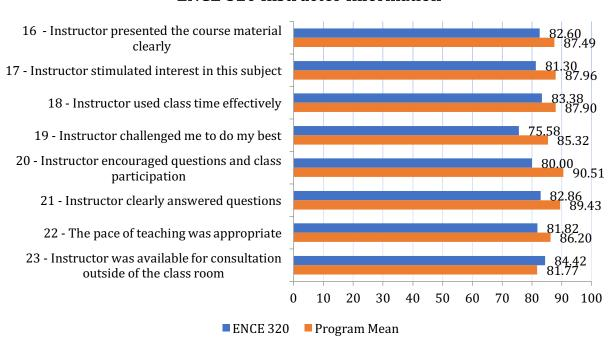
ENCE 320 Student Information



ENCE 320 Class Information



ENCE 320 Instructor Information



Other Comments

What did students like most about the course?

What did students like least about the course?

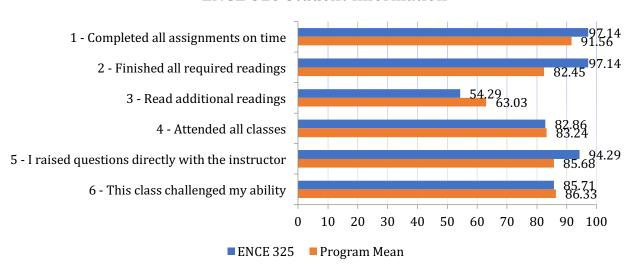
What additional constructive feedback did students offer?



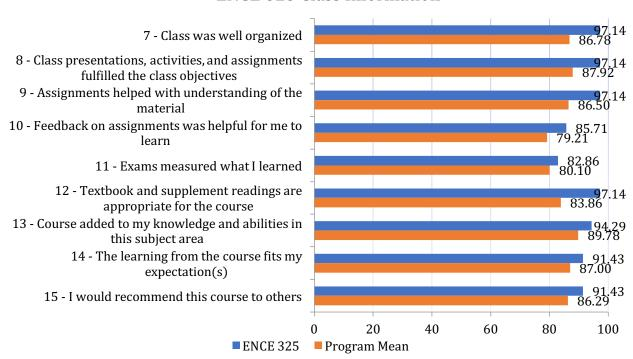
ENCE 325 – Introduction to Construction Project Management

Course	Response %	Student	Class	Instructor	Avg. Hours
ENCE325	14.0%	85.24	92.70	93.21	2.57

ENCE 325 Student Information

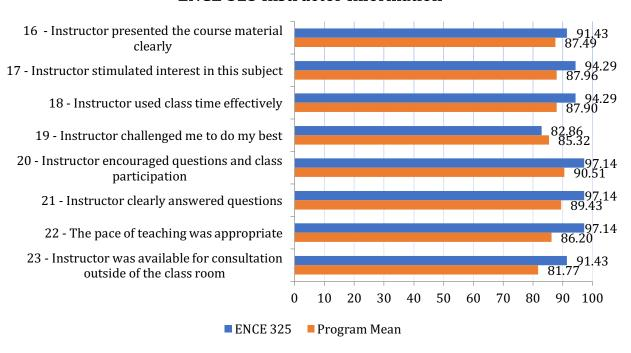


ENCE 325 Class Information

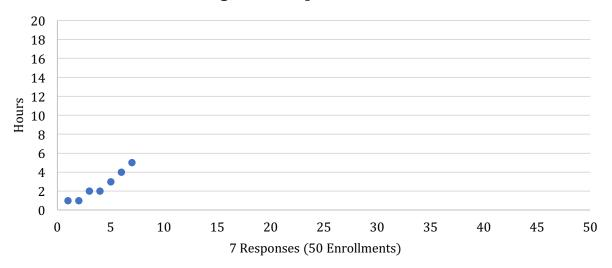




ENCE 325 Instructor Information



Average Hours Spent Each Week



Other Comments

What did students like most about the course?

What did students like least about the course?

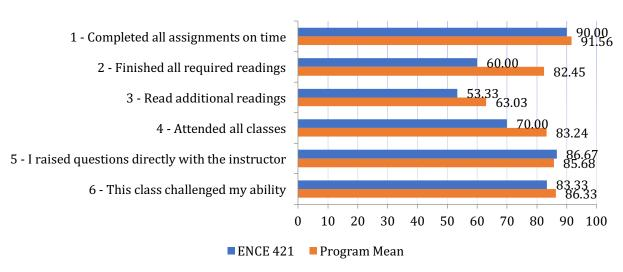
What additional constructive feedback did students offer?



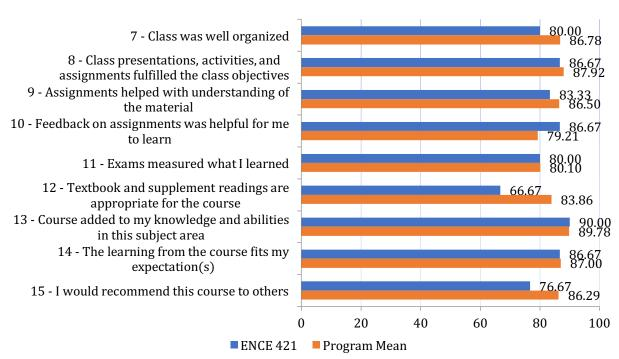
ENCE 421 – Legal Aspects of Architectural and Engineering Practice

Course	Response %	Student	Class	Instructor	Avg. Hours
ENCE421	27.3%	73.89	81.85	85.00	3.67

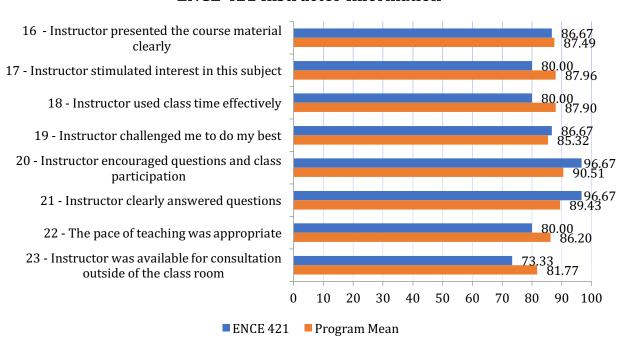
ENCE 421 Student Information



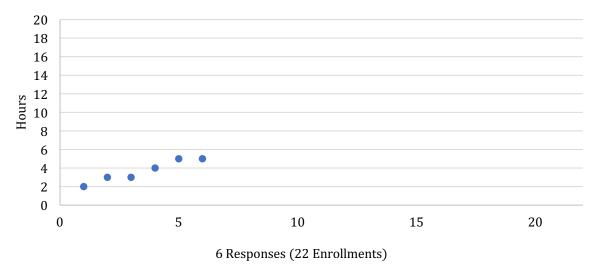
ENCE 421 Class Information



ENCE 421 Instructor Information



Average Hours Spent Each Week



Other Comments

What did students like most about the course?

What did students like least about the course?

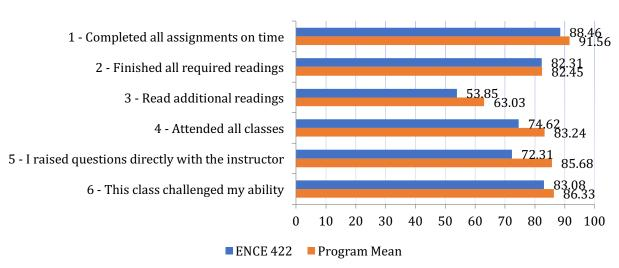
What additional constructive feedback did students offer?



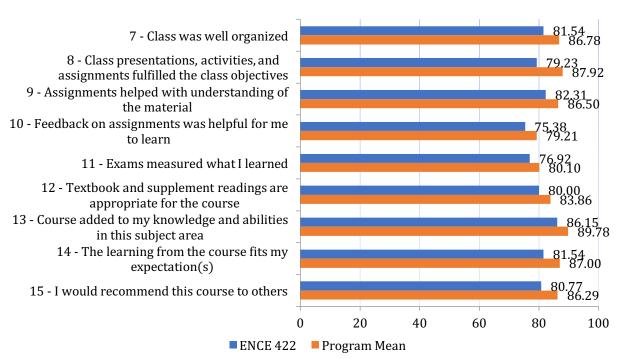
ENCE 422 – Project Cost Accounting and Economics

Course	Response %	Student	Class	Instructor	Avg. Hours
ENCE422	40.0%	75.77	80.43	78.94	3.72

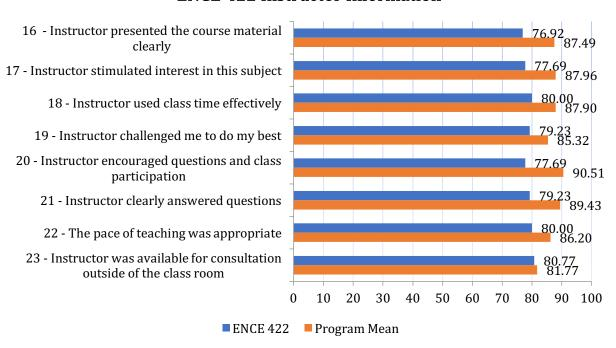
ENCE 422 Student Information



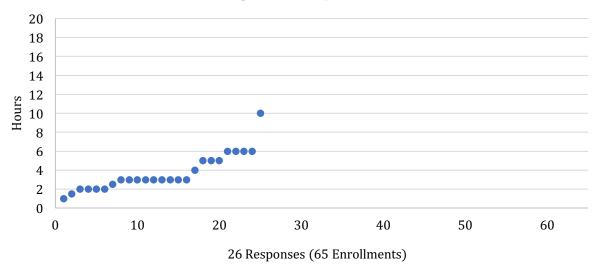
ENCE 422 Class Information



ENCE 422 Instructor Information



Average Hours Spent Each Week



Other Comments

What did students like most about the course?

What did students like least about the course?

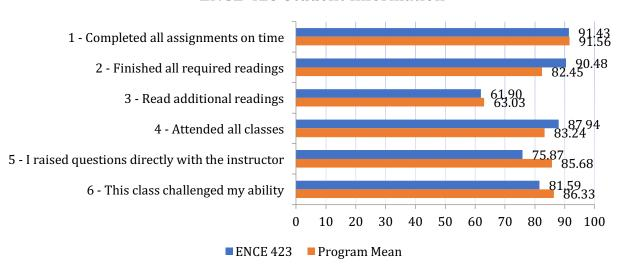
What additional constructive feedback did students offer?



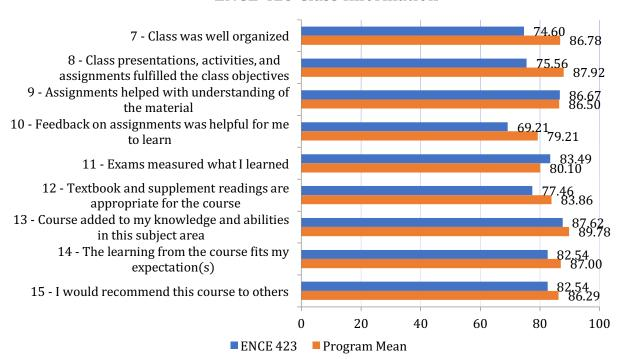
ENCE 423 – Project Planning, Estimating & Scheduling

Course	Response %	Student	Class	Instructor	Avg. Hours
ENCE423	84.0%	81.53	79.96	77.30	3.67

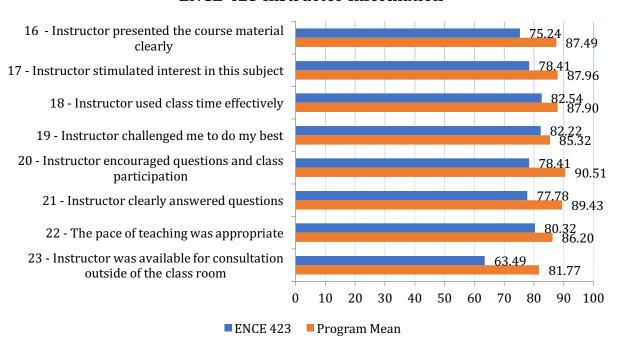
ENCE 423 Student Information



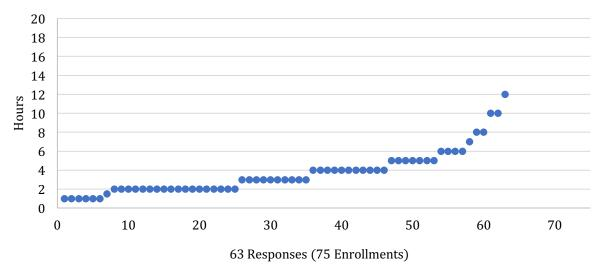
ENCE 423 Class Information



ENCE 423 Instructor Information



Average Hours Spent Each Week



Other Comments

What did students like most about the course?

What did students like least about the course?

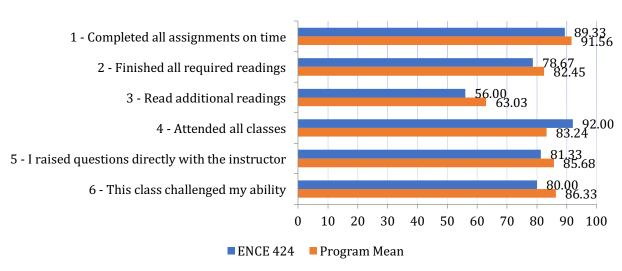
What additional constructive feedback did students offer?



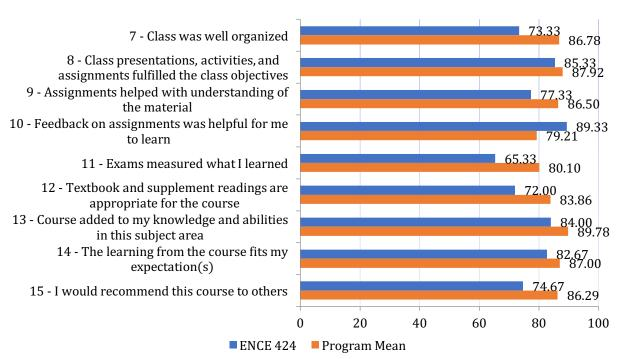
ENCE 424 – Communication for Project Managers

Course	Response %	Student	Class	Instructor	Avg. Hours
ENCE424	22.7%	79.56	78.22	84.17	5.93

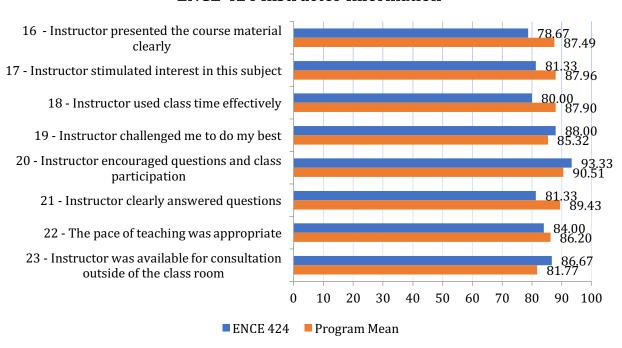
ENCE 424 Student Information



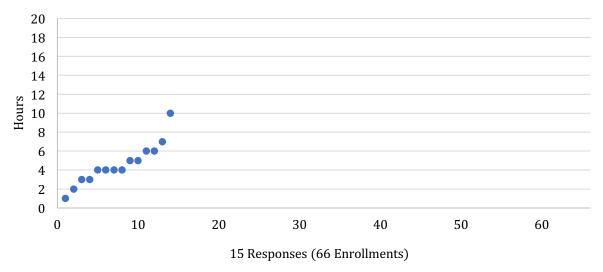
ENCE 424 Class Information



ENCE 424 Instructor Information



Average Hours Spent Each Week



Other Comments

What did students like most about the course?

What did students like least about the course?

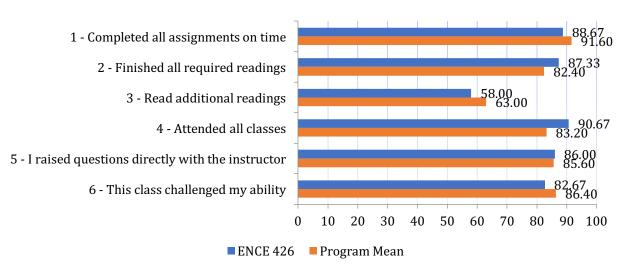
What additional constructive feedback did students offer?



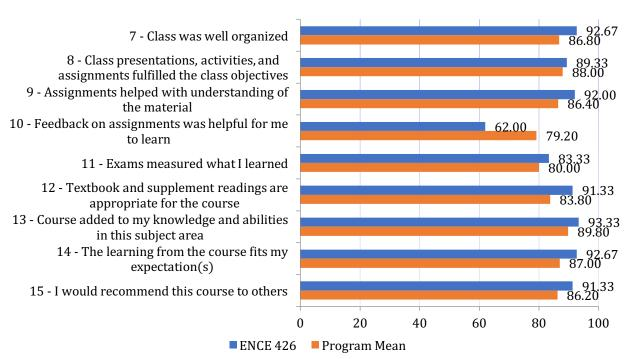
ENCE 426 – Construction Documentation and BIM Applications

Course	Response %	Student	Class	Instructor	Avg. Hours
ENCE426	73.2%	82.22	87.56	84.58	4.30

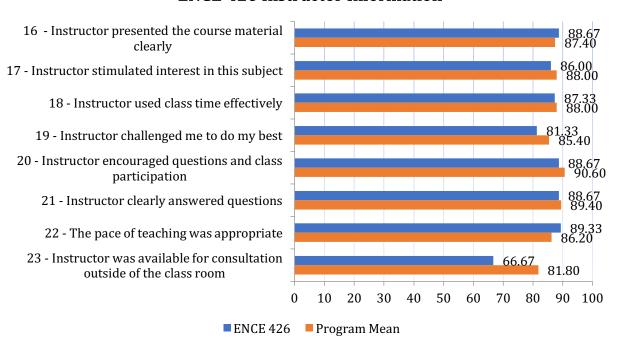
ENCE 426 Student Information



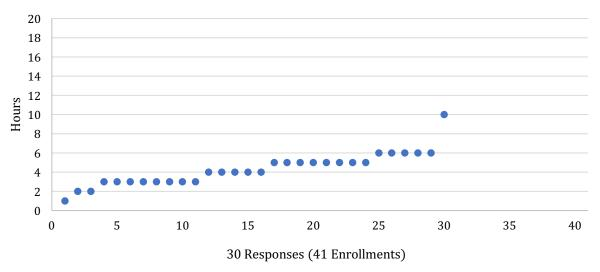
ENCE 426 Class Information



ENCE 426 Instructor Information



Average Hours Spent Each Week



Other Comments

What did students like most about the course?

What did students like least about the course?

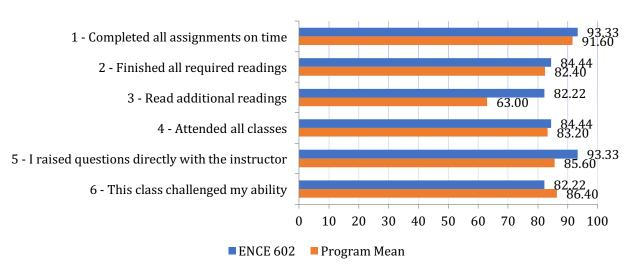
What additional constructive feedback did students offer?



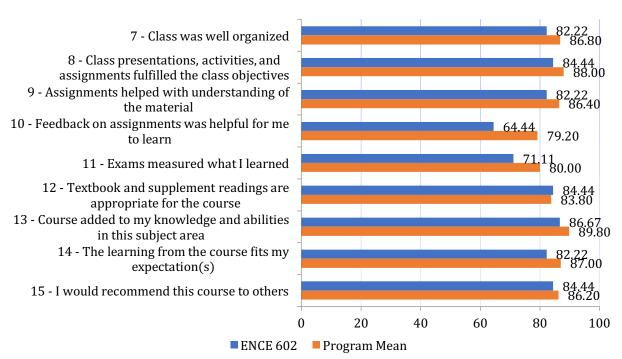
ENCE 602 – Project Procurement Management

Course	Response %	Student	Class	Instructor	Avg. Hours
ENCE602	60.0%	86.67	80.25	90.56	6.78

ENCE 602 Student Information

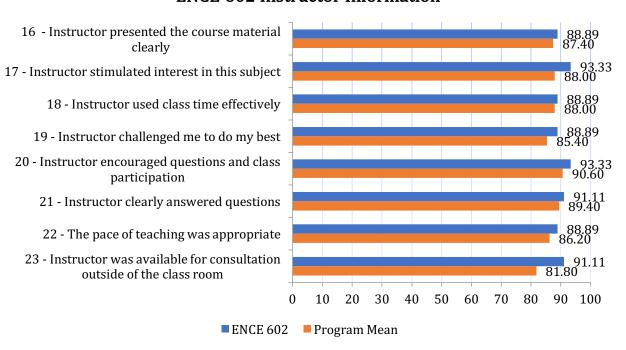


ENCE 602 Class Information

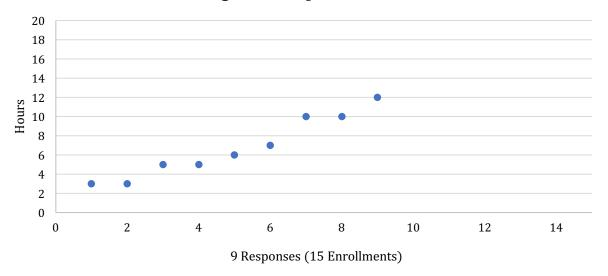




ENCE 602 Instructor Information



Average Hours Spent Each Week



Other Comments

What did students like most about the course?

What did students like least about the course?

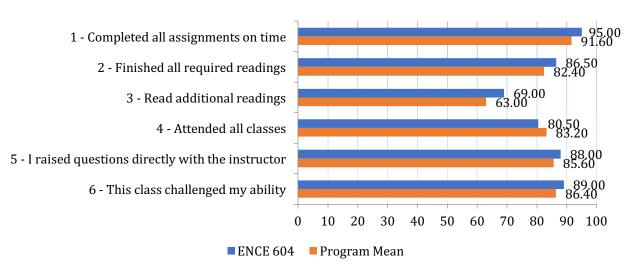
What additional constructive feedback did students offer?



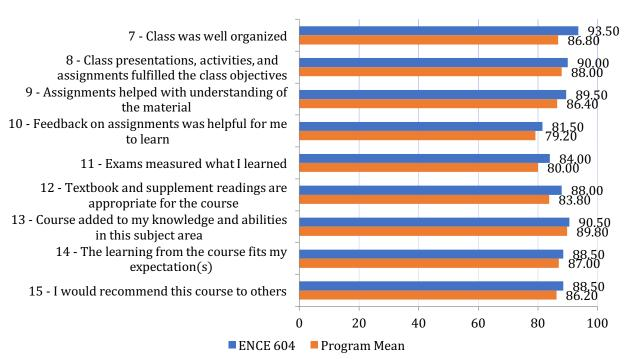
ENCE 604 – Sustainability Fundamentals for Project Managers

Course	Response %	Student	Class	Instructor	Avg. Hours
ENCE604	97.6%	84.67	88.22	90.69	6.08

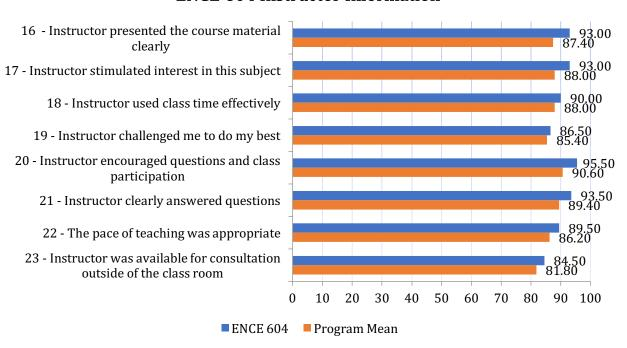
ENCE 604 Student Information



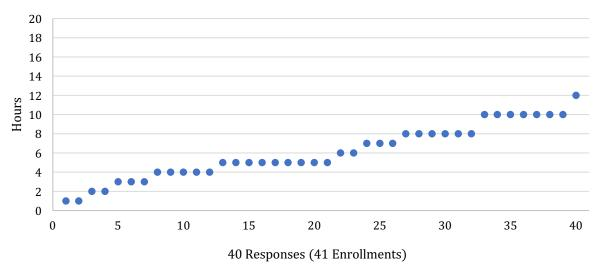
ENCE 604 Class Information



ENCE 604 Instructor Information



Average Hours Spent Each Week



Other Comments

What did students like most about the course?

What did students like least about the course?

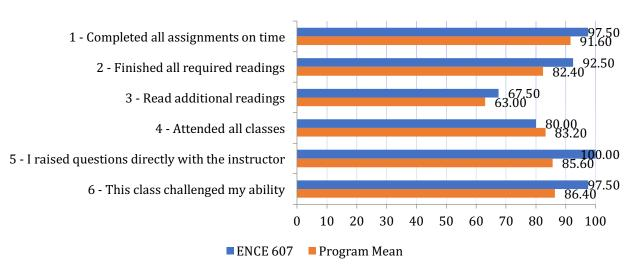
What additional constructive feedback did students offer?



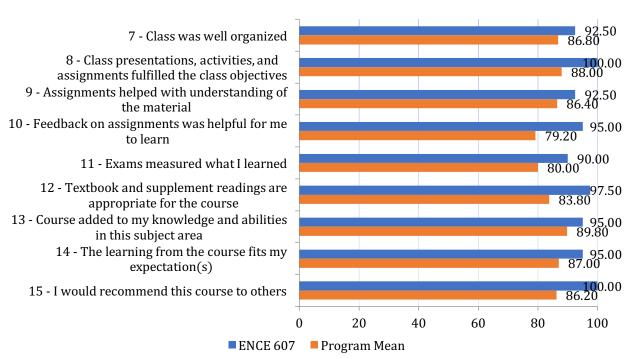
ENCE 607 – Mastering Agile Project Management

Course	Response %	Student	Class	Instructor	Avg. Hours
ENCE607	72.7%	89.17	95.28	98.13	7.75

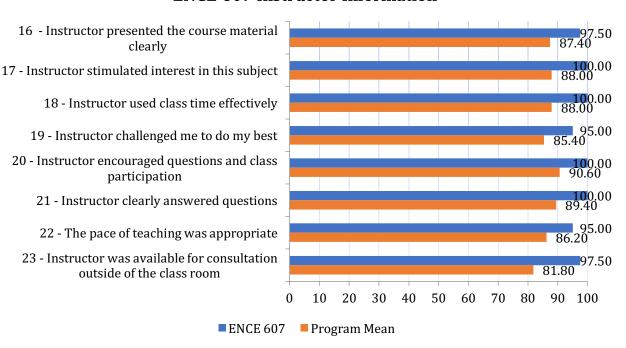
ENCE 607 Student Information



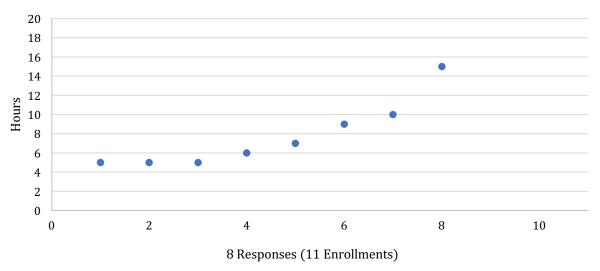
ENCE 607 Class Information



ENCE 607 Instructor Information



Average Hours Spent Each Week



Other Comments

What did students like most about the course?

What did students like least about the course?

What additional constructive feedback did students offer?



ENCE 622 – Construction Automation & Robotics

Course	Response %	Student	Class	Instructor	Avg. Hours
ENCE602	0.0%				

Other Comments

What did students like most about the course?

What did students like least about the course?

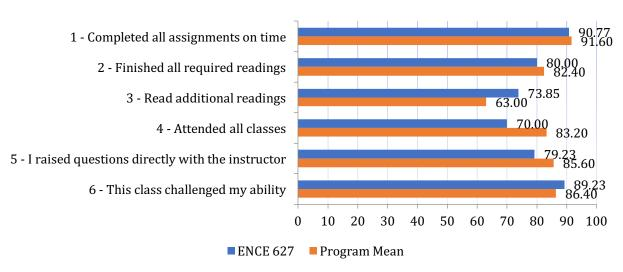
What additional constructive feedback did students offer?



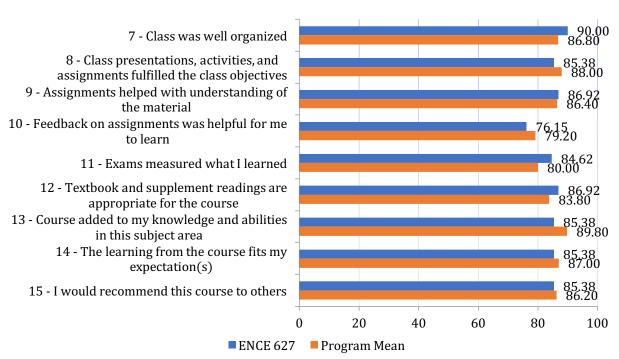
ENCE 627 - Project Risk Management

Course	Response %	Student	Class	Instructor	Avg. Hours
ENCE627	100.0%	80.51	85.13	86.54	6.63

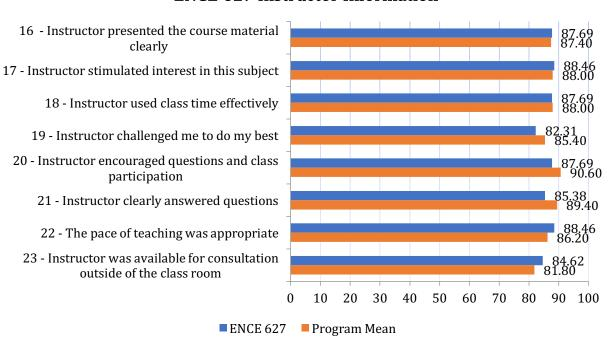
ENCE 627 Student Information



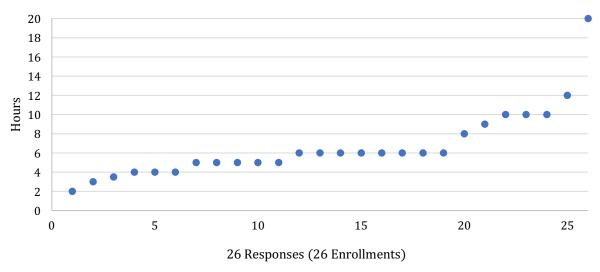
ENCE 627 Class Information



ENCE 627 Instructor Information



Average Hours Spent Each Week



Other Comments

What did students like most about the course?

What did students like least about the course?

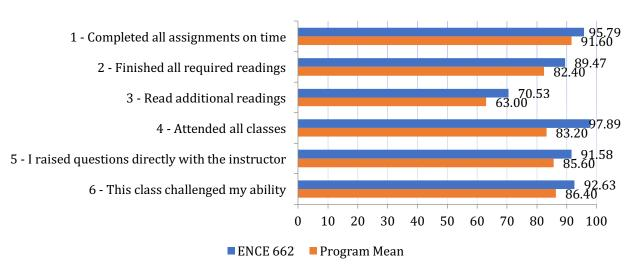
What additional constructive feedback did students offer?



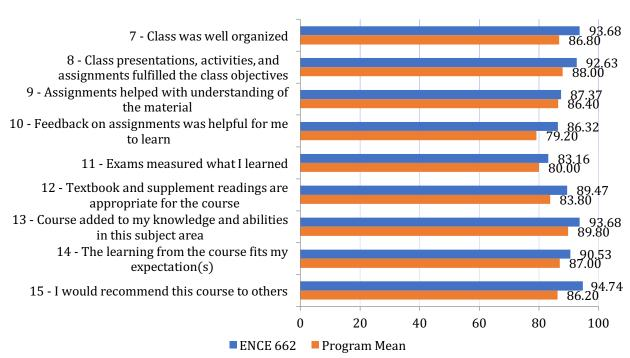
ENCE 662 - Fundamentals of Project Management

Course	Response %	Student	Class	Instructor	Avg. Hours
ENCE662	82.6%	89.65	90.18	92.37	7.89

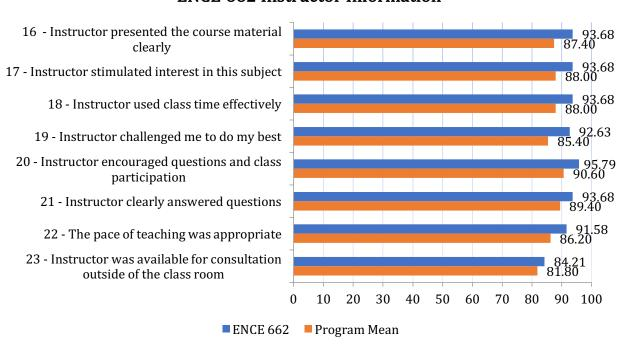
ENCE 662 Student Information



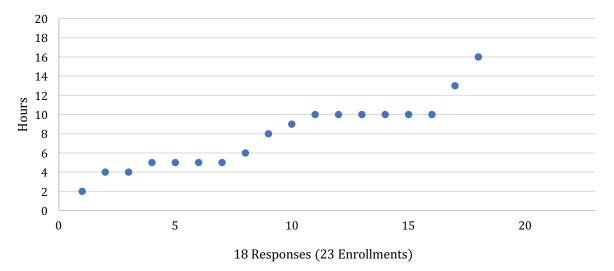
ENCE 662 Class Information



ENCE 662 Instructor Information



Average Hours Spent Each Week



Other Comments

What did students like most about the course?

What did students like least about the course?

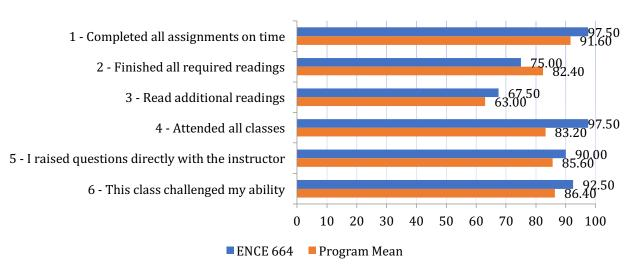
What additional constructive feedback did students offer?



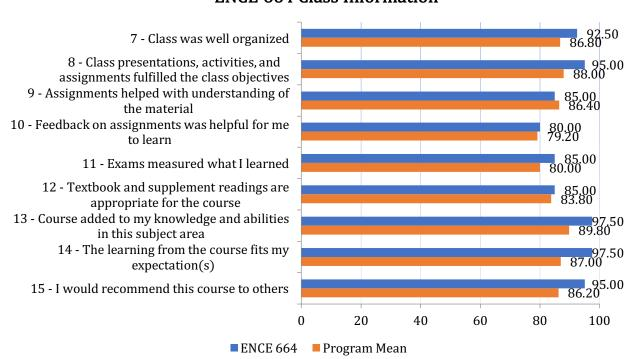
ENCE 664 – Legal Aspects of Engineering Design and Construction

Course	Response %	Student	Class	Instructor	Avg. Hours
ENCE664	25.8%	86.67	90.28	85.94	10.00

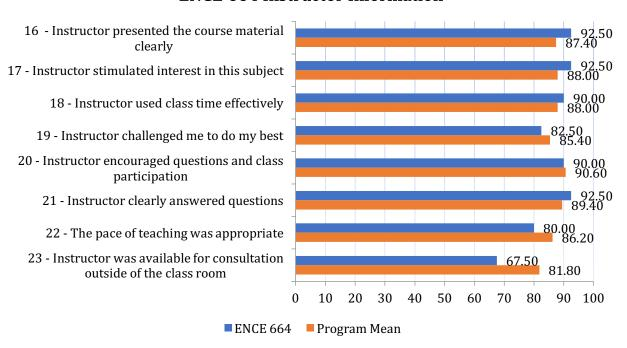
ENCE 664 Student Information



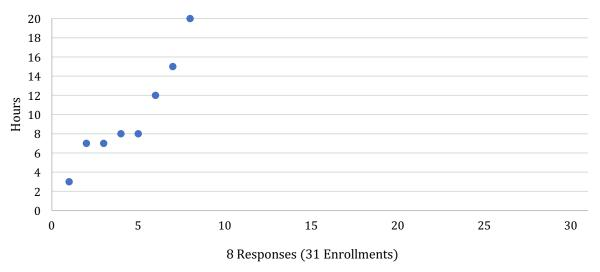
ENCE 664 Class Information



ENCE 664 Instructor Information



Average Hours Spent Each Week



Other Comments

What did students like most about the course?

What did students like least about the course?

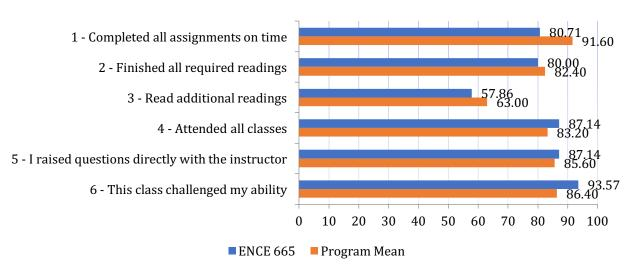
What additional constructive feedback did students offer?



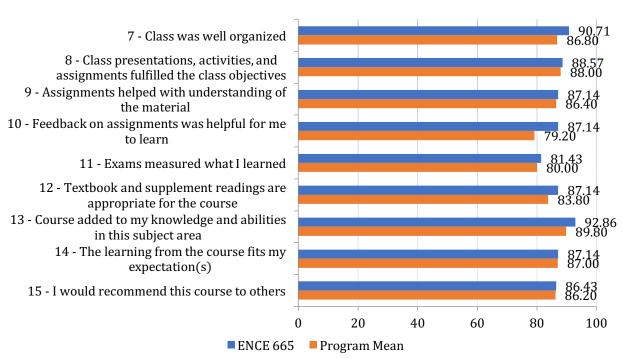
ENCE 665 - Management of Project Teams

Course	Response %	Student	Class	Instructor	Avg. Hours
ENCE665	87.5%	81.07	87.62	90.09	10.21

ENCE 665 Student Information

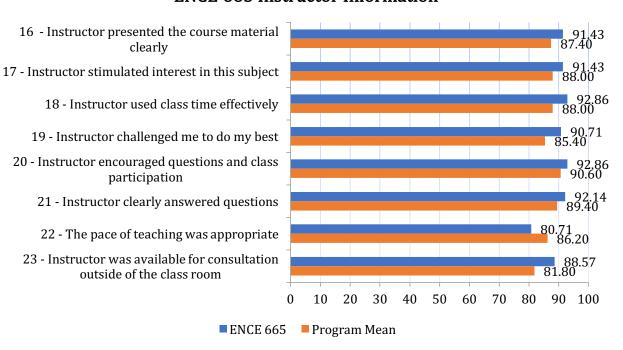


ENCE 665 Class Information

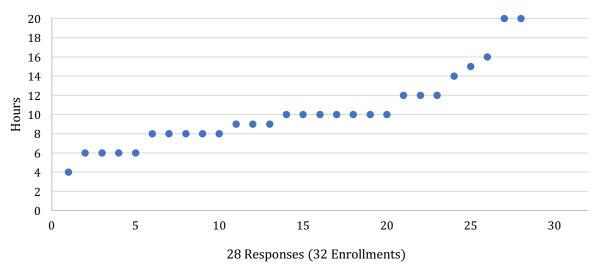




ENCE 665 Instructor Information



Average Hours Spent Each Week



Other Comments

What did students like most about the course?

What did students like least about the course?

What additional constructive feedback did students offer?